





























Competition Format and Match Schedule

2023 ECVA U-23 Men's Championship

		POO	LA								
No.	Date	Time		Tear	ns	Set		Result	per set (p	oints)	
	Date			·cai		501	1	2	3	4	5
1	11-oct	18:00	GRN	vs	DMA	0-3	19-25	21-25	23-25		
2	11-oct	20:00	IVB	vs	AGU	3-0	25-23	25-22	25-13		
3	12-oct	09:00	SXM	vs	GRN	3-1	25-19	24-26	25-17	25-7	
6	12-oct	17:00	SXM	vs	AGU	3-0	30-28	25-20	25-21		
8	12-oct	21:00	IVB	vs	DMA	0-3	13-25	7-25	13-25		
11	13-oct	13:00	SXM	vs	DMA	1-3	25-22	13-25	19-25	20-25	
13	13-oct	19:00	IVB	vs	GRN	3-2	17-25	26-24	22-25	25-16	17-15
15	14-oct	09:00	DMA	vs	AGU	3-0	25-19	25-13	25-19		
18	14-oct	17:00	GRN	vs	AGU	3-0	25-16	25-16	25-19		
19	14-oct	19:00	IVB	vs	SXM	2-3	25-22	20-25	15-25	25-20	13-15

		POO	L B]					
No.	Date	Time		Tea	ms	Set		Result	per set (p	ooints)	
110.	Date	111110		icai	113	361	1	2	3	4	5
4	12-oct	11:00	SKN	vs	VIN	3-0	25-22	25-16	25-22		
5	12-oct	13:00	ANT	vs	SAB	3-1	25-21	18-25	25-23	25-14	
7	12-oct	19:00	LCA	vs	VIN	2-3	25-23	25-22	15-25	22-25	13-15
9	13-oct	09:00	LCA	vs	SAB	3-0	25-15	25-20	25-13		
10	13-oct	11:00	ANT	vs	SKN	0-3	16-25	15-25	13-25		
12	13-oct	17:00	SKN	vs	SAB	3-0	25-7	25-21	25-14		
14	13-oct	21:00	ANT	vs	VIN	0-3	14-25	13-25	16-25		
16	14-oct	11:00	LCA	vs	SKN	1-3	28-26	14-25	23-25	18-25	
17	14-oct	13:00	VIN	vs	SAB	3-0	25-7	25-9	25-13		·
20	14-oct	21:00	ANT	vs	LCA	0-3	8-25	15-25	8-25		·

		SEMIFI	NALS								
No	No. Date Time Teams							Result	per set (p	oints)	
NO.	Date	Time		rean	115	Set	1	2	3	4	5
21	15-oct	09:00	DMA	vs	VIN						
22	15-oct	11:00	SKN	vs	SXM						

	FINAL CLAS	SSIFICA	ΓΙΟΝ 3/4	Br	onze						
No.	Date	Time		Foor	nc .	Set		Result	per set (p	ooints)	
NO.	Date	Tille	e Teams			361	1	2	3	4	5
23	23 15-oct	18:00	Loser	V.C	Loser						
23	13-000	16.00	M#21	vs	M#22						

	FINAL CLA	ASSIFIC	ATION 1/	2 6	iold						
No.	Date	Time		F oor	m.c	Set		Result	per set (p	ooints)	
NO.	Date	Tille	ime Teams	115	set	1	2	3	4	5	
24	24 15-oct	20:00	Winner	\ <u></u>	Winner						
24	13-000	20:00	M#21	vs	M#22						



















FEDERATION INTERNATIONALE DE VOLLEYBALL



0-1

UNIFORM COLOURS
Couleur de l'uniforme

CITY: Ville:	ROAD TOWN

DATE:

POOL/PHASE:

Groupe/Phase:

14/10/2023

TIME: Heure:

Semifinals

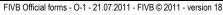
22:00

REGISTERED COLOURS / Couleurs enregistrées :

(ONLY SHIRT COLOUR - seulement la couleur du maillot)

	DMA	•	VIN	•	SKN	~	SXM	•	•	~
1	Black	k	Yello	Yellow		V	Blue)		
2	Grey	Grey Blue		White	,	Red				
3										

				3						
	MATCH SCHI Calendrier des				TEAMS CHO Choix des éq	DICE (1-2 (juipes (1-2	OR 3) ou 3)			
DATE:	No. Match	Team Equipe	Team Equipe		t CHOICE er Choix		2st CH 2eme (A DECISION on de la ECVA
		Α	В	A	В		Α	В	Α	В
15/Oct/2023	21	DMA	VIN	Black	Yellow	Gre	y I	Blue	Black	Yellow
15/Oct/2023	22	SKN	SXM	Yellow	Blue	Whi	te	Red	White	Blue





















P-4 Collated results & ranking Results as of 14 October 2023



MATCHES RESULTS

Pool A

No	Date	,	Геат		Set		Result	per set (points)		Total	Duration	Spectatore
NO	Date		eam	15	Set	1	2	3	4	5	Points	Duration	Spectators
1	11-Oct-2023	GRN	-	DMA	0-3	19-25	21-25	23-25			63-75	1:26	80
2	11-Oct-2023	IVB	-	AGU	3-0	25-23	25-22	25-13			75-58	1:27	80
3	12-Oct-2023	SXM	-	GRN	3-1	25-19	24-26	25-17	25-7		99-69	1:44	50
6	12-Oct-2023	SXM	-	AGU	3-0	30-28	25-20	25-21			80-69	1:34	50
8	12-Oct-2023	IVB	-	DMA	0-3	13-25	7-25	13-25			33-75	1:14	100
11	13-Oct-2023	SXM	-	DMA	1-3	25-22	13-25	19-25	20-25		77-97	1:54	40
13	13-Oct-2023	IVB	-	GRN	3-2	17-25	26-24	22-25	25-16	17-15	107-105	2:34	180
15	14-Oct-2023	DMA	-	AGU	3-0	25-19	25-13	25-19			75-51	1:22	40
18	14-Oct-2023	GRN	-	AGU	3-0	25-16	25-16	25-19			75-51	1:14	40
19	14-Oct-2023	IVB	-	SXM	2-3	25-22	20-25	15-25	25-20	13-15	98-107	2:18	150

Pool B

No	Date		Team	_	Set		Result	per set (points)		Total	Duration	Spectators
NO	Date		I C alli	5	Set	1	2	3	4	5	Points	Duration	Specialors
4	12-Oct-2023	SKN	-	VIN	3-0	25-22	25-16	25-22			75-60	1:24	50
5	12-Oct-2023	ANT	-	SAB	3-1	25-21	18-25	25-23	25-14		93-83	1:46	40
7	12-Oct-2023	LCA	-	VIN	2-3	25-23	25-22	15-25	22-25	13-15	100-110	2:13	80
9	13-Oct-2023	LCA	-	SAB	3-0	25-15	25-20	25-13			75-48	1:09	20
10	13-Oct-2023	ANT	-	SKN	0-3	16-25	15-25	13-25			44-75	1:09	40
12	13-Oct-2023	SKN	-	SAB	3-0	25-7	25-21	25-14			75-42	1:04	30
14	13-Oct-2023	ANT	-	VIN	0-3	14-25	13-25	16-25			43-75	1:04	100
16	14-Oct-2023	LCA	-	SKN	1-3	28-26	14-25	23-25	18-25		83-101	1:51	40
17	14-Oct-2023	VIN	-	SAB	3-0	25-7	25-9	25-13			75-29	0:56	30
20	14-Oct-2023	ANT	-	LCA	0-3	8-25	15-25	8-25			31-75	1:01	80

TEAM RANKING

Pool A

DI	Code	Team	Ma	atch	es	Pts		Res	sults	det	ails			Se	ts		Points	
ΚK	Code	Tealli	W	L	Т	FIS	3-0	3-1	3-2	2-3	1-3	0-3	W	L	Ratio	W	L	Ratio
1	DMA	Dominica	4	0	4	19	3	1	0	0	0	0	12	1	12.000	322	224	1.437
2	SXM	St Maarten	3	1	4	13	1	1	1	0	1	0	10	6	1.666	363	333	1.090
3	IVB	British Virgin Islands	2	2	4	10	1	0	1	1	0	1	8	8	1.000	313	345	0.907
4	GRN	Grenada	1	3	4	8	1	0	0	1	1	1	6	9	0.666	312	332	0.939
5	AGU	Anguilla	0	4	4	0	0	0	0	0	0	4	0	12	0.000	229	305	0.750











P-4 Collated results & ranking Results as of 14 October 2023



Pool B

Dk	Codo	Team	Ma	atch	es	Pts		Res	sults	det	ails			Se	ts		Points	
ΚK	Code	Team	W	L	T	rıs	3-0	3-1	3-2	2-3	1-3	0-3	W	L	Ratio	W	L	Ratio
1	SKN	St Kitts & nevis	4	0	4	19	3	1	0	0	0	0	12	1	12.000	326	229	1.423
2	VIN	St Vincent & The Grenadines	3	1	4	13	2	0	1	0	0	1	9	5	1.800	320	247	1.295
3	LCA	St. Lucia	2	2	4	13	2	0	0	1	1	0	9	6	1.500	333	290	1.148
4	ANT	Antigua & Barbuda	1	3	4	4	0	1	0	0	0	3	3	10	0.300	211	308	0.685
5	SAB	Saba	0	4	4	1	0	0	0	0	1	3	1	12	0.083	202	318	0.635











P-2 Match result

Pool A



Match: 15 Date: 14/10/2023 Spectators: 40

City: Road Town, Tortola

Hall: Multipurpose Sports Complex

Match duration: Start: 09:00 End: 10:22 Total: 1:22

Teams		Sets	1	2	3	4	5	Total
DMA		3	25	25	25			75
AGU		0	19	13	19			51
	Dur	ation:	0:23	0:31	0:21			1:15

Referees: 1st: Monique Martis (EUX) 2nd: Rawle, Emroy Lee (ANT)

			Li	ne-u	ıp		F	oin	ts b	y se	t	
No Name	Pos.	1	2	3	4	5	1	2	3	4	5	T.
2 Fontaine	S											
3 Robinson	S	2	2	2					1			1
4 Nester	MB	3	3	3			6	2	4			12
5 Larian	OP	5	5	5			4	5	6			15
6 Jaheim	ОН	1	1	1			4	6	2			12
7 Jose	ОН	4	4	4			4	4	4			12
8 Peltier	MB											
9 Reefe (C)	OP											
13 Mingo (L)	L	L	L	L								
15 Vidal	ОН											
16 Frederick	MB	6	6	6			1	1	1			3

Edmund Jeffery Coach: Assistant: LeBlanc Ericson

AGU - Anguilla															
			Line-up						Points by set						
No Name	Pos.	1	2	3	4	5	1	2	3	4	5	T.			
1 Adams	OP		8	6				1	1			2			
2 Sasso	ОН	2	2	2			1	1	3			5			
3 Fleming	ОН			10											
5 Richardson	MB	5	5	5											
6 Reid	ОН	1	1												
7 Samuel	MB			5											
8 Smith (C)	OP	6	6												
10 Richardson	ОН	4	4	4			2	1				3			
11 Proctor	S	3	3	3				1	1			2			
13 Missington (L)	L	L	L	L											
14 Davies	S														
17 Adams	OH		6	1					1			1			

Bridgewater Patricio Coach: Assistant: Risley Lauren

TEAMS AND PLAYERS PERFORMANCES

Won Points	Total Atts	No Name	Scoring Skills	Won Points	Total Atts	No Name
32	73	Total Team		6	42	Total Team
10	18	7 Jose	Attack	2	9	2 Sasso
9	21	5 Larian	Allack	2	12	10 Richardson
6	14	6 Jaheim		1	3	1 Adams
6	12	Total Team		4	38	Total Team
4	7	4 Nester	Block	2	13	2 Sasso
1	2	6 Jaheim	DIOCK	1	3	1 Adams
1	1	16 Frederick		1	1	10 Richardson
17	73	Total Team		3	52	Total Team
6	14	5 Larian	Serve	2	13	11 Proctor
5	12	6 Jaheim	Serve	1	8	2 Sasso
3	11	4 Nester		0	3	1 Adams
20		Total Team	Opp. error	38		Total Team
75	158	Total Team	Total	51	132	Total Team
15	36	5 Larian		5	30	2 Sasso
12	29	4 Nester	Best scorers	3	22	10 Richardson
12	28	6 Jaheim	Dest scorers	2	9	1 Adams

■ Starting line-up with position Atts = Attempts

(C) = Captain

MB = Middle blocker

S = Setter

□Substitute with shirt number Opp. = Opponent

(L)/L = Libero

OP = Opposite











P-2 Match result

Pool B



Match: 16 **Date:** 14/10/2023 Spectators: 40

City: Road Town, Tortola

Hall: Multipurpose Sports Complex

Match duration: Start: 11:00 End: 12:51 Total: 1:51

Teams	Sets	1	2	3	4	5	Total
LCA	1	28	14	23	18		83
SKN	3	26	25	25	25		101
Dur	ation:	0:30	0:21	0:27	0:24		1:42

Referees: 1st: Kirt Williams (ISV) 2nd: Caldron Morton (IVB)

LCA - St. Lucia																	
		Line-up									Points by set						
No Name	Pos.	1	2	3	4	5	1	2	3	4	5	T.					
1 Remy (C)	S	3	3	3	3		1	2	1			4					
2 Lamontagne	ОН	4	4	4	1		2	3	3	1		9					
4 Darrell	OP																
5 Wellington	OP	6	6	6	6		3	2	1	1		7					
6 Larcher	MB	2	2				2	2				4					
7 Emmanuel	MB	5	5	5	5		1		1	1		3					
9 Eugene	MB	6		2	2		1		2	1		4					
10 Rio	ОН	1	1	1	4		3	1	4	3		11					
11 Baptiste	S				1					2		2					
12 Lorenzo	ОН				10					1		1					

Coach: Verdant Terry Assistant: James Timothy

SKN - St Kitts & nevis												
			Li	ne-ı	лb		ı	Poir	its b	y se	t	
No Name	Pos.	1	2	3	4	5	1	2	3	4	5	T.
1 Adams	S											
2 Clerique	ОН	1	1	1	1		6	4	4	1		15
3 Phipps	ОН											
4 Zendai (C)	ОН	4	4	4	4		6	4	12	3		25
5 Sebastian	MB	2	2	2	2		1	1		2		4
6 Belle	OP	6	6	6	6		3	8	3	6		20
7 Bristol	OP											
8 Chiverton	MB	5	5	5	5		3		1			4
9 MORTON	S	3	3	3	3		1	1	1	1		4
11 Douglas (L)	1	ī	$\overline{}$	ī	L							

Coach: Richard Swan

Assistant:

TEAMS AND PLAYERS PERFORMANCES

Won Points	Total Atts	No Name	Scoring Skills	Won Points	Total Atts	No Name
29	118	Total Team		58	141	Total Team
10	28	10 Rio	Attack	20	46	4 Zendai
9	40	2 Lamontagne	Allack	18	42	6 Belle
4	16	5 Wellington		15	35	2 Clerique
14	58	Total Team		8	47	Total Team
3	10	5 Wellington	Block	4	13	4 Zendai
3	8	9 Eugene	DIOCK	2	5	8 Chiverton
2	12	1 Remy		1	11	5 Sebastian
2	84	Total Team		6	99	Total Team
1	13	1 Remy	Serve	2	13	6 Belle
1	4	11 Baptiste	Serve	1	18	4 Zendai
0	12	2 Lamontagne		1	25	5 Sebastian
38		Total Team	Opp. error	29		Total Team
83	260	Total Team	Total	101	287	Total Team
11	45	10 Rio		25	77	4 Zendai
9	57	2 Lamontagne	Best scorers	20	60	6 Belle
7	35	5 Wellington	Dest scolers	15	63	2 Clerique

■ Starting line-up with position Atts = Attempts

(C) = Captain

MB = Middle blocker

S = Setter

□Substitute with shirt number Opp. = Opponent

(L)/L = Libero

OP = Opposite











P-2 Match result

Pool B



Match: 17 **Date:** 14/10/2023 Spectators: 30

City: Road Town, Tortola

Hall: Multipurpose Sports Complex

Match duration: Start: 01:23 End: 02:19 Total: 0:56

Teams		Sets	1	2	3	4	5	Total
VIN		3	25	25	25			75
SAB		0	7	9	13			29
	Dur	ation:	0:15	0:17	0:18			0:50

Referees: 1st: David Toussaint (DMA) 2nd: Ladonna Woodley (VIN)

VIN - St Vincent & The Grenadines												
			Li	ne-ı	ıp		F					
No Name	Pos.	1	2	3	4	5	1	2	3	4	5	T.
1 Thoms	MB	6	6	6					3			3
2 Jamie	ОН	2	2	2			2	2	2			6
3 Dennis	S	12	12	9								
5 Browne (L)	L	L	L	L								
6 Tariq	ОН	2	9	12				1				1
7 Osrick	MB		1	1				1				1
8 Delpesche	MB	3	3	3			6	6	5			17
9 Markie	MB	4	4	4				3	3			6
11 Cropper (C)	ОН	5	5	5			9	4	3			16
12 Frederick	OP	1	1	1			1		1			2

Coach: Franklyn Daryl

Assistant:

SAB - Saba																
		Line-up								Points by set						
No Name	Pos.	1	2	3	4	5	1	2	3	4	5	Т.				
1 Tyreke	MB	3	4	3			1					1				
2 Caleb	MB		6	8												
3 Jalen (C)	S	1	2	1			1	1				2				
4 Bernardo	OP		8													
5 Kamran	MB	6	1	6				1				1				
6 Rashijden	OP	5	6	5												
7 Suedaiyer	ОН	4	5	4			1					1				
8 D'Angelo	ОН	2	3	2												

Coach: Bridgewater Patricio Assistant: Risley Lauren

TEAMS AND PLAYERS PERFORMANCES

Won Points	Total Atts	No Name	Scoring Skills	Won Points	Total Atts	No Name
30	51	Total Team		3	44	Total Team
10	22	11 Cropper	Attack	1	6	1 Tyreke
6	9	2 Jamie	Allack	1	7	3 Jalen
6	10	8 Delpesche		1	19	7 Suedaiyer
7	15	Total Team		1	13	Total Team
3	9	8 Delpesche	Block	1	1	5 Kamran
2	2	9 Markie	DIOCK	0	6	1 Tyreke
1	2	11 Cropper		0	0	2 Caleb
15	73	Total Team		1	30	Total Team
8	28	8 Delpesche	Serve	1	9	3 Jalen
5	10	11 Cropper	Serve	0	6	1 Tyreke
1	2	6 Tariq		0	0	2 Caleb
23		Total Team	Opp. error	24		Total Team
75	139	Total Team	Total	29	87	Total Team
17	47	8 Delpesche		2	18	3 Jalen
16	34	11 Cropper	Best scorers	1	18	1 Tyreke
6	22	2 Jamie	Dest scolets	1	7	5 Kamran

■ Starting line-up with position Atts = Attempts

(C) = Captain

MB = Middle blocker

S = Setter

□Substitute with shirt number Opp. = Opponent

(L)/L = Libero

OP = Opposite











P-2 Match result

Pool A



Points by set

2 3 4 5

Т.

5

2

2

6

2

1 1

1

1 3 1

2

2 2

1

Match: 18 Date: 14/10/2023 Spectators: 40

Road Town, Tortola City:

Assistant: Phillip Jonell

Hall: Multipurpose Sports Complex

Match duration: Start: 17:00 End: 18:14 Total: 1:14

Teams		Sets	1	2	3	4	5	Total
GRN		3	25	25	25			75
AGU		0	16	16	19			51
	Dur	ation:	0:21	0:23	0:24			1:08

AGU - Anguilla

OH 2 2 1

OH 6 1 6

MB 5 5

OH 1

МВ

Pos.

OP

Line-up

8

2 3 4 5

Referees: 1st: Raymond Jacobs (SXM) 2nd: Kishaun Southwell (SKN)

			Li	ne-ı	ıp		ı	Poin	ts b	y se	ŧ	
No Name	Pos.	1	2	3	4	5	1	2	3	4	5	Т
2 Jabarie (C)	S	12	6	1				1				1
3 Kerrim	OP	4	3	4			5	3	1			Ś
5 Acea	MB	3	2	3			2	3	1			6
6 Ron	OP		8	3					1			1
7 Collins	ОН	5	4	5			4	4	8			1
8 Sharpe	OP	6	5	6				1	2			3
9 ZERICK	ОН		1	2				3	4			7
10 HAMILTON	ОН	2		8			1					1
11 Sealey	MB			5								
12 Wall	S	1					1					1

8	Smith (C)	OP	6 6 5
10	Richardson	ОН	4 4
11	Proctor	S	3 3 2
13	Missington (L)	L	LLL
14	Davies	S	11 11
17	Adams	ОН	3

Liburd Jason Coach: Assistant: Hamilton Omari

TEAMS AND PLAYERS PERFORMANCES

No Name

1 Adams

2 Sasso

6 Reid

7 Samuel

3 Fleming

5 Richardson

Won Points	Total Atts	No Name	Scoring Skills	Won Points	Total Atts	No Name
25	67	Total Team		17	59	Total Team
10	22	7 Collins	Attack	5	9	2 Sasso
6	13	3 Kerrim	Allack	4	15	8 Smith
3	11	8 Sharpe		4	7	10 Richardson
6	22	Total Team		5	27	Total Team
3	7	5 Acea	Block	2	5	8 Smith
1	2	6 Ron	BIOCK	1	3	3 Fleming
1	2	7 Collins		1	4	7 Samuel
14	74	Total Team		2	52	Total Team
5	18	7 Collins	Serve	1	11	11 Proctor
3	13	3 Kerrim	Serve	1	3	14 Davies
3	14	9 ZERICK		0	0	1 Adams
30		Total Team	Opp. error	27		Total Team
75	163	Total Team	Total	51	138	Total Team
16	42	7 Collins		6	26	8 Smith
9	29	3 Kerrim	Best scorers	5	21	2 Sasso
7	21	9 ZERICK	BCSt SCOIETS	4	14	10 Richardson

■ Starting line-up with position Atts = Attempts

(C) = Captain

MB = Middle blocker

S = Setter

☐Substitute with shirt number Opp. = Opponent

(L)/L = Libero

OP = Opposite











P-2 Match result

Pool A



Match: 19 Date: 14/10/2023 Spectators: 150

City: Road Town, Tortola

Hall: Multipurpose Sports Complex

Match duration: Start: 19:00 End: 21:18 Total: 2:18

Teams		Sets	1	2	3	4	5	Total
IVB		2	25	20	15	25	13	98
SXM		3	22	25	25	20	15	107
	Dura	ation:	0:28	0:27	0:24	0:30	0:17	2:06

Referees: 1st: Rawle, Emroy Lee (ANT) 2nd: Monique Martis (EUX)

IVB - British Virgin Islands													
			Li	ine-ι	ир		F	oin	its b	y se	ŧ		
No Name	Pos.	1	2	3	4	5	1	2	3	4	5	T.	
1 Panchoo (C)	ОН	5	5	5	5	5	5	2	2	7		16	
2 Frandie	ОН					ļ					ļ		
3 Malcolm	MB	3	3	6	6	6	3			1	ļ	4	
4 Leo	MB			6	l	ļ					ļ		
5 Javin	ОН		11	2	l	ļ		2	1		ļ	3	
6 Deshawn	ОН	6	6	3	3	3	1	2	2	5	ļ	10	
7 Davis	S	1	1	1	1	1	1				ļ	1	
8 Sheldon	S	4	4	4	12	 	1	1			ļ	2	
9 Demron	MB					ļ					ļ		
10 Dunkley Maduro (L)	L	L	L	L	L	L					ļ		
11 Jamarley	ОН	2	2	5	2	2	1		1		1	3	
12 GEORGE	ОН			8	4	4				1	1	2	
On a sleet Demois Co	41:6-												

	SXM - St Maarten													
			Li	ine-	ир		ı	Points by set						
No Name	Pos.	1	2	3	4	5	1	2	3	4	5	T.		
1 TY	S	1	2	1	2	1		1	3		1	5		
2 MARCIN	OP	5	6	5	6	2	5	6		3	2	16		
3 Tomas (L)	L	L	L	L	L	L								
5 MARSHALL	OH	2	3	2	3		5	3	2	1		11		
6 QUENTIN	OP	4	5	4	5	4	1	1	2	1		5		
8 Rajheem (C)	ОН				5	5				1	3	4		
9 PARAM	S													
10 AJANI	MB	6	1	6	1	6								
11 GEORFFRY	MB	3	4	3	4	3	2	2	5	4	1	14		
12 VERSHAWN	ОН													
ſ		1					ı					1		

Coach: Derwin Scatlife **Assistant:** Jacqueline Weekes

Coach: Nicholas Henrietta
Assistant: Augustine Chesley

TEAMS AND PLAYERS PERFORMANCES

Won Points	Total Atts	No Name	Scoring Skills	Won Points	Total Atts	No Name
23	97	Total Team		38	124	Total Team
14	44	1 Panchoo	Attack	14	32	2 MARCIN
3	13	6 Deshawn	Attack	10	32	5 MARSHALL
2	9	8 Sheldon		7	15	11 GEORFFRY
13	57	Total Team		4	28	Total Team
6	17	6 Deshawn	Block	1	4	1 TY
4	20	3 Malcolm	DIOCK	1	2	2 MARCIN
1	6	1 Panchoo		1	1	8 Rajheem
5	98	Total Team		13	105	Total Team
2	6	5 Javin	Serve	6	25	11 GEORFFRY
1	11	1 Panchoo	Serve	3	28	1 TY
1	18	6 Deshawn		2	16	6 QUENTIN
57		Total Team	Opp. error	52		Total Team
98	252	Total Team	Total	107	257	Total Team
16	61	1 Panchoo	7 <u> </u>	16	48	2 MARCIN
10	48	6 Deshawn	Best scorers	14	51	11 GEORFFRY
4	42	3 Malcolm		11	45	5 MARSHALL

■ Starting line-up with position Atts = Attempts

(C) = Captain

MB = Middle blocker

S = Setter

□Substitute with shirt number Opp. = Opponent

(L)/L = Libero

OP = Opposite











P-2 Match result

Pool B



Match: 20 Date: 14/10/2023 Spectators: 80

City: Road Town, Tortola

Hall: Multipurpose Sports Complex

Match duration: Start: 21:00 End: 22:51 Total: 1:01

Teams		Sets	1	2	3	4	5	Total
ANT		0	8	15	8			31
LCA		3	25	25	25			75
	Dura	ation:	0:17	0:22	0:16			0:55

Referees: 1st: Kirt Williams (ISV) 2nd: AMADONA GLASGOW-CREESE (IVB)

ANT - Antigua & Barbuda													
			Li	ne-ı	ıp		F						
No Name	Pos.	1	2	3	4	5	1	2	3	4	5	T.	
1 Mannix	ОН	3	9	2				1				1	
2 HENRY	OP	5	5	6				1	1			2	
3 GORE	OH	6					1					1	
4 Perry (L)	L	L	L	L									
5 Joseph	OH	3	2	3			1	2				3	
6 Joseph (C)	MB	1	6	1									
7 Bannis	MB	4	3	4					1			1	
8 Freeland	OP		4	5				3				3	
9 Lugo	S	2	1	2			1	1				2	
11 Martin	S		8	9					1			1	
13 Carbon	MB												
Caaabi	Hamilton Michael												

Coach: Hamilton Michael Assistant: Joseph Olsen

LCA - St. Lucia													
		Line-up Points by set									t		
No Name	Pos.	1	2	3	4	5	1	2	3	4	5	T.	
1 Remy (C)	S	3	3	5			3	1	2			6	
2 Lamontagne	ОН	4	4	1			6	7				13	
4 Darrell	OP		6					2				2	
5 Wellington	OP	6		6			2		2			4	
6 Larcher	MB			2					3			3	
7 Emmanuel	MB	5	5	5				2	3			5	
9 Eugene	MB	2	2	6			3	2				5	
10 Rio	ОН	1	1	2			3	3				6	
11 Baptiste	S			3									
12 Lorenzo	ОН			4					2			2	

Coach: Terry Verdant Assistant: Timothy James

TEAMS AND PLAYERS PERFORMANCES

Won Points	Total Atts	No Name	Scoring Skills	Won Points	Total Atts	No Name
13	62	Total Team		31	57	Total Team
3	18	5 Joseph	Attack	12	18	2 Lamontagne
3	5	8 Freeland	Attack	5	6	10 Rio
2	13	2 HENRY		4	5	9 Eugene
0	11	Total Team		7	24	Total Team
0	0	1 Mannix	Block	2	5	6 Larcher
0	0	2 HENRY	DIOCK	1	4	2 Lamontagne
0	0	3 GORE		1	2	5 Wellington
1	32	Total Team		8	74	Total Team
1	6	9 Lugo	Serve	4	18	1 Remy
0	2	1 Mannix	Serve	3	13	7 Emmanuel
0	2	2 HENRY		1	8	5 Wellington
17		Total Team	Opp. error	29		Total Team
31	105	Total Team	Total	75	155	Total Team
3	25	5 Joseph		13	30	2 Lamontagne
3	8	8 Freeland	Best scorers	6	21	1 Remy
2	15	2 HENRY	2001 0001013	6	16	10 Rio

■ Starting line-up with position Atts = Attempts

(C) = Captain

MB = Middle blocker

S = Setter

□Substitute with shirt number Opp. = Opponent

(L)/L = Libero

OP = Opposite











P-5 Players ranking by skills











Best Scorers

Rk	No	Name	Pos.	Team	Attack	Block	Serve	Total
1	11	Cropper Jamaar	ОН	VIN	67	6	13	86
2	7	Collins Jamal	OH	GRN	38	3	13	54
3	2	Lamontagne Fabio	OH	LCA	48	5	0	53
	4	Richards Zendai	OH	SKN	41	9	3	53
5	10	Victor Rio Jaden	OH	LCA	43	4	5	52
6	1	Panchoo Kymal	OH	IVB	45	1	4	50
7	8	Meulens Rajheem	OH	SXM	37	5	5	47
	8	Delpesche Shadron	MB	VIN	23	14	10	47
9	5	Leone Marshall	OH	SXM	39	2	3	44
10	6	Belle Aziel	OP	SKN	35	2	5	42
11	4	James Nester	MB	DMA	27	9	5	41
12	15	Vidal Sherron Peter	OH	DMA	27	1	6	34
13	9	MORTON ELKREEN	S	SKN	10	2	21	33
14	11	Hernandez Georffry	MB	SXM	13	10	9	32
15	6	Larcher Anil	MB	LCA	11	11	8	30
	2	Ward Clerique	ОН	SKN	29	0	1	30
17	9	·	OP	DMA	25	2	2	29
	1	Thomas Marques	MB	VIN	17	9	3	29
19	2	Sasso Je'Vaunti	ОН	AGU	20	4	4	28
20	9	Walcott Zerick	ОН	GRN	19	4	4	27
21	6	Doyley Deshawn	ОН	IVB	10	13	3	26
22	7	Pemberton Suedaiyer	ОН	SAB	14	4	6	24
23	16	Frederick Bill Clarke	MB	DMA	10	6	7	23
24	2		OP	SXM	19	2	1	22
	6	Richardson Quentin	OP	SXM	13	2	7	22
26	10	Richardson Aidin	ОН	AGU	20	1	0	21
	2	John Jaimion	ОН	VIN	20	1	0	21
28	8		MB	DMA	9	6	5	20
	7	Emmanuel Peter	МВ	LCA	7	7	6	20
30	5	Joseph Khaliq	OH	ANT	18	1	0	19
	3	Henry Kerrim	OP	GRN	14	1	4	19
	11		MB	GRN	11	6	2	19
	8	Chiverton Lemuel	MB	SKN	6	7	6	19
	9	Pereira Marquis	MB	VIN	10	8	1	19
35	3	Christopher Malcolm	MB	IVB	3	13	2	18
	1	Hassell Tyreke	MB	SAB	9	2	7	18
37	5		ОН	IVB	14	0	3	17
	5	Welllington Benerrero	OP	LCA	12	4	1	17
	3	Robinson Jalen	S	SAB	9	1	7	17
40	5		OP	DMA	10	0	6	16
	5	Sebastian Jayden	MB	SKN	8	2	6	16
	1	Farguharson Ty	S	SXM	6	5	5	16
43	5		MB	AGU	4	7	4	15
		Ramirez Jamarley	OH	IVB	13	1	1	15
			S	LCA	7	3	5	15
46		Lugo Miguel	S	ANT	3	0	11	14
,,,		Fontaine Miguel Kyle	S	DMA	9	0	5	14
		Talbert Jaheim	OH	DMA	8	1	5	14
	7		OH	DMA	12	0	2	14
50	-	Smith Trevon	OP	AGU	7	3	1	11
			_ Oi	,,,,,,	1,052	259	289	1,600
ı ota	ı tol	ırnament			1,052	259	289	1,600











P-5 Players ranking by skills All matches





Best Attackers

Limit: 15.00%

Rk	No	Name	Pos.	Team	Attacks	Faults	Shots	Total Attempts	Succ.
1	11	Cropper Jamaar	OH	VIN	67	27	41	135	49.63
2	10	Victor Rio Jaden	OH	LCA	43	13	32	88	48.86
3	4	Richards Zendai	OH	SKN	41	18	29	88	46.59
4	9	Reefe keaun	OP	DMA	25	9	22	56	44.64
5	15	Vidal Sherron Peter	OH	DMA	27	7	27	61	44.26
6	10	Richardson Aidin	OH	AGU	20	9	17	46	43.48
7	2	Ward Clerique	OH	SKN	29	11	27	67	43.28
8	6	Belle Aziel	OP	SKN	35	17	30	82	42.68
9	4	James Nester	MB	DMA	27	13	24	64	42.19
10	10 8 Delpesche Shadron MB VIN				23	18	15	56	41.07
Tota	tal tournament				1,052	688	1,493	3,233	32.54



Best Blockers

Rk	No	Name	Pos.	Team	Kill Blocks	Faults	Rebounds	Total Attempts	Avg. by set
1	8	Delpesche Shadron	MB	VIN	14	12	15	41	1.00
2	3	Christopher Malcolm	MB	IVB	13	21	19	53	0.81
	6	Doyley Deshawn	OH	IVB	13	7	13	33	0.81
4	6	Larcher Anil	MB	LCA	11	9	10	30	0.73
5	4	James Nester	MB	DMA	9	5	5	19	0.69
	4	Richards Zendai	OH	SKN	9	4	8	21	0.69
7	1	Thomas Marques	MB	VIN	9	3	10	22	0.64
8	11	Hernandez Georffry	MB	SXM	10	8	22	40	0.63
9	5	Jones Kamran	MB	SAB	8	5	4	17	0.62
10	D 5 Richardson Amani MB AGU				7	14	8	29	0.58
Tota	l tou	ırnament		259	389	455	1,103	1.85	



Best Servers

Rk	No	Name	Pos.	Team	Aces	Faults	Serve Hits	Total Attempts	Avg. by set
1	9	MORTON ELKREEN	S	SKN	21	7	43	71	1.62
2	11	Cropper Jamaar	OH	VIN	13	5	34	52	0.93
3	7	Collins Jamal	OH	GRN	13	11	32	56	0.87
4	9	Lugo Miguel	S	ANT	11	10	15	36	0.85
5	8	Delpesche Shadron	MB	VIN	10	11	64	85	0.71
6	11	Hernandez Georffry	MB	SXM	9	10	46	65	0.56
7	16	Frederick Bill Clarke	MB	DMA	7	10	41	58	0.54
	1	Hassell Tyreke	MB	SAB	7	8	24	39	0.54
	3	Robinson Jalen	S	SAB	7	6	34	47	0.54
10	10 6 Larcher Anil MB LCA				8	3	31	42	0.53
Tota	l toı	urnament	•	289	421	2,199	2,909	2.06	











P-5 Players ranking by skills All matches





📞 Best Diggers

Rk	No	Name	Pos.	Team	Digs	Faults	Receptions	Total Attempts	Avg. by set
1	13	Mingo Mervin Mervel	L	DMA	17	12	45	74	1.31
2	10	Victor Rio Jaden	OH	LCA	19	14	31	64	1.27
3	2	Ward Clerique	OH	SKN	16	10	25	51	1.23
4	10	Dunkley Maduro Jason	L	IVB	19	16	43	78	1.19
5	1	Panchoo Kymal	OH	IVB	16	15	50	81	1.00
	11	Douglas Kyle	L	SKN	13	16	32	61	1.00
	3	Lanari Tomas	L	SXM	16	19	46	81	1.00
8	7	Collins Jamal	OH	GRN	14	14	35	63	0.93
	11	Sealey Criston	MB	GRN	14	9	35	58	0.93
10	10 5 Leone Marshall OH SXM				14	12	44	70	0.88
Tota	l to	urnament	435	776	1,953	3,164	3.11		



Best Setters

Rk	No	Name	Pos.	Team	Running Sets	Faults	Still Sets	Total Attempts	Avg. by set
1	9	MORTON ELKREEN	S	SKN	38	11	181	230	2.92
2	2	COLLINS Jabarie	S	GRN	41	17	188	246	2.73
3	2	Fontaine Miguel Kyle	S	DMA	34	14	137	185	2.62
4	3	Robinson J'den Tyrel	S	DMA	33	5	31	69	2.54
5	1	Remy Kernel	S	LCA	38	5	202	245	2.53
6	11	Proctor Kaiden	S	AGU	28	13	150	191	2.33
7	1	Farquharson Ty	S	SXM	34	31	178	243	2.13
8	7	Davis Jevon	S	IVB	31	22	228	281	1.94
9	12	Frederick Damari	OP	VIN	21	5	161	187	1.50
10) 11 Baptiste Delano S LCA				18	1	26	45	1.20
Tota	tal tournament				410	197	2,348	2,955	2.93



Best Receivers

Limit: 20.00%

Rk	No	Name	Pos.	Team	Excellents	Faults	Serve Receptions	Total Attempts	Eff. %
1	4	Richards Zendai	OH	SKN	36	1	26	63	55.56
2	2	Lamontagne Fabio	OH	LCA	42	4	30	76	50.00
3	5	Leone Marshall	OH	SXM	49	4	41	94	47.87
4	2	John Jaimion	OH	VIN	33	1	38	72	44.44
5	7	Collins Jamal	OH	GRN	36	2	39	77	44.16
6	13	Mingo Mervin Mervel	L	DMA	42	3	49	94	41.49
7	2	Ward Clerique	OH	SKN	29	2	38	69	39.13
	11	Cropper Jamaar	OH	VIN	31	4	34	69	39.13
9	10	Victor Rio Jaden	OH	LCA	22	2	39	63	31.75
10	5	Joseph Khaliq	OH	ANT	37	9	43	89	31.46
Tota	l to	ırnament	•	868	287	1,304	2,459	23.63	











P-5 Players ranking by skills All matches







Best Liberos

Rk	No	Name	Pos.	Team	Excellents	Faults	In Play	Total Attempts	Avg. by set
1	13	Mingo Mervin Mervel	L	DMA	59	15	94	168	4.54
2	3	Lanari Tomas	L	SXM	62	33	88	183	3.88
3	10	Dunkley Maduro Jason	L	IVB	56	32	90	178	3.50
4	11	Douglas Kyle	L	SKN	31	24	54	109	2.38
5	4	Perry Noah	L	ANT	26	46	88	160	2.00
6	13	Mussington Ryan	L	AGU	19	36	71	126	1.58
7	5	Browne Ezra	L	VIN	17	6	65	88	1.21
Tota	otal tournament					192	550	1,012	1.93











P-6 Teams ranking by skills











Best Scorers

Rk	Team		Attack	Block	Serve	Total
1	VIN	St Vincent & The Grenadines	143	44	28	215
2	DMA	Dominica	137	25	44	206
	LCA	St. Lucia	141	39	26	206
4	SKN	St Kitts & nevis	138	22	44	204
5	SXM	St Maarten	131	29	34	194
6	GRN	Grenada	100	22	35	157
7	IVB	British Virgin Islands	99	34	16	149
8	AGU	Anguilla	59	21	13	93
9	ANT	Antigua & Barbuda	62	6	22	90
10	SAB	Saba	42	17	27	86
Tota	l tourname	ent	1,052	259	289	1,600



Best Attackers

Limit: 15.00%

Rk	Team		Attacks	Faults	Shots	Total Attempts	Succ.
1	VIN	St Vincent & The Grenadines	143	65	118	326	43.87
2	SKN	St Kitts & nevis	138	59	122	319	43.26
3	DMA	Dominica	137	59	125	321	42.68
4	LCA	St. Lucia	141	62	167	370	38.11
5	SXM	St Maarten	131	89	177	397	33.00
6	GRN	Grenada	100	93	185	378	26.46
7	IVB	British Virgin Islands	99	71	205	375	26.40
8	ANT	Antigua & Barbuda	62	74	127	263	23.57
9	AGU	Anguilla	59	61	142	262	22.52
10	SAB	Saba	42	55	125	222	18.92
Tota	l tournam	ent	1,052	688	1,493	3,233	32.54



Best Blockers

Rk	Team		Kill Blocks	Faults	Rebounds	Total Attempts	Avg. by set
1	VIN	St Vincent & The Grenadines	44	33	48	125	3.14
2	LCA	St. Lucia	39	42	56	137	2.60
3	IVB	British Virgin Islands	34	51	57	142	2.13
4	DMA	Dominica	25	32	42	99	1.92
5	SXM	St Maarten	29	37	56	122	1.81
6	AGU	Anguilla	21	45	48	114	1.75
7	SKN	St Kitts & nevis	22	30	42	94	1.69
8	GRN	Grenada	22	52	43	117	1.47
9	SAB	Saba	17	38	33	88	1.31
10	ANT	Antigua & Barbuda	6	29	30	65	0.46
Tota	l tournam	ent	259	389	455	1,103	1.85











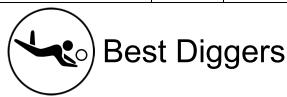
P-6 Teams ranking by skills All matches



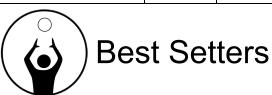


Best Servers

Rk	Team		Aces	Faults	Serve Hits	Total Attempts	Avg. by set
1	DMA	Dominica	44	61	208	313	3.38
	SKN	St Kitts & nevis	44	42	232	318	3.38
3	GRN	Grenada	35	43	236	314	2.33
4	SXM	St Maarten	34	52	271	357	2.13
5	SAB	Saba	27	40	140	207	2.08
6	VIN	St Vincent & The Grenadines	28	36	251	315	2.00
7	LCA	St. Lucia	26	31	273	330	1.73
8	ANT	Antigua & Barbuda	22	40	148	210	1.69
9	AGU	Anguilla	13	33	190	236	1.08
10	IVB	British Virgin Islands	16	43	250	309	1.00
Tota	otal tournament		289	421	2,199	2,909	2.06



Rk	Team		Digs	Faults	Receptions	Total Attempts	Avg. by set
1	SKN	St Kitts & nevis	57	52	189	298	4.38
2	GRN	Grenada	64	79	175	318	4.27
3	LCA	St. Lucia	58	101	198	357	3.87
4	SXM	St Maarten	58	79	252	389	3.63
5	DMA	Dominica	46	35	190	271	3.54
6	IVB	British Virgin Islands	54	82	257	393	3.38
7	VIN	St Vincent & The Grenadines	39	77	183	299	2.79
8	AGU	Anguilla	28	80	172	280	2.33
9	ANT	Antigua & Barbuda	19	97	154	270	1.46
10	SAB	Saba	12	94	183	289	0.92
Total tournament		435	776	1,953	3,164	3.11	



Rk	Team		Running Sets	Faults	Still Sets	Total Attempts	Avg. by set
1	DMA	Dominica	69	20	190	279	5.31
2	GRN	Grenada	58	23	298	379	3.87
3	LCA	St. Lucia	57	10	269	336	3.80
4	SKN	St Kitts & nevis	44	13	216	273	3.38
5	SXM	St Maarten	47	36	291	374	2.94
6	AGU	Anguilla	31	17	195	243	2.58
7	VIN	St Vincent & The Grenadines	34	14	232	280	2.43
8	IVB	British Virgin Islands	38	31	284	353	2.38
9	ANT	Antigua & Barbuda	18	17	203	238	1.38
10	SAB	Saba	14	16	170	200	1.08
Tota	Total tournament		410	197	2,348	2,955	2.93











P-6 Teams ranking by skills All matches





Limit: 20.00%

Rk	Team		Excellents	Faults	Serve Receptions	Total Attempts	Eff. %
1	SXM	St Maarten	130	21	133	284	38.38
2	SKN	St Kitts & nevis	90	18	93	201	35.82
3	GRN	Grenada	116	19	137	272	35.66
4	LCA	St. Lucia	105	20	119	244	34.84
5	DMA	Dominica	77	10	106	193	34.72
6	VIN	St Vincent & The Grenadines	80	9	118	207	34.30
7	IVB	British Virgin Islands	85	41	164	290	15.17
8	ANT	Antigua & Barbuda	75	40	151	266	13.16
9	AGU	Anguilla	60	52	131	243	3.29
10	SAB	Saba	50	57	152	259	-2.70
Tota	Total tournament		868	287	1,304	2,459	23.63



Rk	Team		Excellents	Faults	In Play	Total Attempts	Avg. by set
1	DMA	Dominica	59	15	94	168	4.54
2	SXM	St Maarten	62	33	88	183	3.88
3	IVB	British Virgin Islands	56	32	90	178	3.50
4	SKN	St Kitts & nevis	31	24	54	109	2.38
5	ANT	Antigua & Barbuda	26	46	88	160	2.00
6	AGU	Anguilla	19	36	71	126	1.58
7	VIN	St Vincent & The Grenadines	17	6	65	88	1.21
Tota	Total tournament		270	192	550	1,012	1.93















PRESS RELEASE:

Match #15

Dominica secure semifinal spot with win over Anguilla



Road Town, Tortola. 14, 2023. October Dominica formally secured their spot in the semifinal of Caribbean the Eastern Volleyball Association (ECVA) Male Championship after victory over Anguilla in their pool A clash. Dominica won all four matches that they played. The final scores were 25 19, 25 13 and 25 19.

Dominica featured their secondary unit so their primary players got some rest ahead of the semifinals.

Photo: Jose Peter of Dominica completes an attack

Both teams a bit flatfooted at the start of the first set but as the game progressed, they began to execute plays. Dominica surged ahead to reach the second technical timeout with a comfortable lead. Anguilla fought back but Dominica was able to keep them at bay to finish the set.

The second set was a little lop-sided as Larian Tulloch, the opposite for Dominica, unleashed some crunching jump serves and Anguilla were unable to make the required adjustment. Dominica enjoyed a sizeable lead by the second technical timeout and cruised to the set win.

Anguilla was able to recover and give a better representation in the third set but Dominica managed to stave them off.

Dominica's coach Jeffrey Edmund indicated that he was very pleased with his second unit's performance against Anguilla and welcomed the opportunity rest his players.

Coach Jason Liburd of Anguilla expressed disappointment at the loss but he assured that his team is committed to play even more competitively for their upcoming match.

Anguilla, who are winless, play against Grenada later this afternoon.

The results of upcoming matches will determine who Dominica plays in the semifinal.

You can follow the games live: https://www.youtube.com/@ecva.volleyball























Match #16

St. Kitts and Nevis through to semifinals after win over St. Lucia

Road Town, Tortola. October 14, 2023. - St. Kitts and Nevis are through to the semifinal of the ECVA U23 Male Championship, after defeating St. Lucia in four sets, in match 15,.. The two teams have been perennial rivals and the pool B match produced anxious moments, exceptional defence commendable offence.



Photo: Aziel Belle of St. Kitts and Nevis puts a set past the block

The final score was 26 28, 25 14, 25 23 and 25 18. St. Kitts and Nevis boast an unblemished record in their four matches.

Too scorer of the match was St. Kitts and Nevis' captain Zendai Richards, with 25 points. Rio Jaden Victor led St. Lucia 2ith 11 points.

St. Lucia rallied from four points down late in the first set. They continued to apply pressure forcing St. Kitts and Nevis to make critical attacking errors that eventually led to the set win for St. Lucia.

St. Kitts and Nevis responded with a quick start to the second set, taking a 4 to 0 lead. St. Lucia produced the expected fight-back but they were never able to recover from the early blitz. A service ace ended a comfortable second set for St. Kitts and Nevis.

The third set was a nail-biter, with St. Lucia controlling the lead until the latter half of the set, when St. Kitts and Nevis capitalized on several errors. They were gifted the set when the St. Lucia player served into the net.

In the fourth set, St. Kitts and Nevis maintained the high energy from the previous set and forced some key substitutions from St. Lucia. They sensed victory and seized the opportunity to close out the match.

Captain Zendai Richards said his squad was beaming with pride because of the victory. He noted that they will continue to work on fine-tuning plays for upcoming matches.























St. Lucia's captain Kernel Remy indicated that his team was unable to execute their game plan because of errant passes and other unforced errors. He expressed disappointment with the loss but said they were keen to work on executing better volleyball in their upcoming match against Antigua and Barbuda.

St. Kitts and Nevis await the results of upcoming matches to know their semifinal opponent. Semifinal matches are tomorrow morning, October 15.

View matches lives on the link below: https://www.youtube.com/@ecva.volleyball

Match #17

St. Vincent and the Grenadines book spot in semifinals



Town, Tortola. October 14, 2023. - St. Vincent and Grenadines are the third team to confirm a spot in the semifinals of the **ECVA** U23 Male Championship, in match 17. They overwhelmed pool B rivals Saba in three straight sets to finish with a record of three wins and one loss in pool play.

Photo: St. Vincent and the Grenadines' Shadron Delpesche in action

The final scores were 25 7, 25 9 and 25 13.

The joint top scorers of the match were St. Vincent and the Grenadines' Shadron Delpesche and captsain Jamaar Cropper, who both had 16 points. Saba's top scorer was captain Jalen Robinson.

St. Vincent and the Grenadines dominated every offensive category. This was inclusive of aces, with the tally reaching 15.

"We are excited to be in the semifinal, which is one step closer to our objective of securing a podium spot," captain Cropper stated.

"We didn't win our matches but it is important to use this platform as a channel for our continued development," Saba's captain Robinson said.























Saba's tournament is ended but St. Vincent and the Grenadines will know their opponent in the semi-final later this evening, when St. Maarten and host British Virgin Islands clash.

View the game live: https://www.youtube.com/@ecva.volleyball

Match #18

Grenada gets consolation victory over Anguilla

Road Town, Tortola. October 14, 2023. - Grenada secured a consolation victory over their pool counterparts Anguilla, match 18 of the ECVA U23 Male Championship. It was the sole win for Grenada, in four matches. Anguilla finished the tournament without registering a win. The final scores were 25 16, 25 16 and 25 19.

Top scorer for the match was Grenada's outside hitter Jamal Collins, with 15 points.



Photo: Zerick Walcott of Grenada in attack mode

Anguilla's captain Trevon Smith scored 6 points.

Grenada used the period between the first and second technical timeouts to consolidate on their lead and put the second set out of the reach of Anguilla. A huge part of the separation was tough serving.

The second set was a tale of two halves. Anguilla led at the first technical timeout. However, Grenada put together a string of attacks and coupled with some errant passes from Anguilla, they surpassed and built a lead.

Grenada shot out to an early lead in the third and looked to be in cruise control but Anguilla began chipping into their lead. Grenada then took a quick time out and that seemingly disrupted the rhythm of Anguilla's aggression.

Grenada's coach Javin Noel revealed that his team's strategy was to take the game by intervals, first and second technical timeouts, with the goal of reaching each interval first.

Anguilla's coach Jason Liburd stated that the tournament is a major step in the development of his youths and he envisions a strong future for his volleyball program.























The ECVA U23 Male Championship semifinals are tomorrow morning, October 15. The confirmed semi-finalists are St. Kitts and Nevis, St. Vincent and the Grenadines and Dominica. The fourth contender will be identified later this evening.

Click on the link below for live-streaming of the matches:

https://www.youtube.com/@ecva.volleyball

Match #19

St. Maarten clinch semifinal spot; beat host BVI in thrilling 5 setter



Photo: Marcin Kwiatkowski of St. Martin was a difference maker in the match

Road Town, Tortola. October 14, 2023. - St. Maarten are the fourth semifinalist in the **ECVA** U23 Male Championship after a thrilling five set victory over host the British Virgin Islands. The match 19 win was laced with emotion, stunning turning arounds and nail-biting rallies.

St. Maarten responded after an inspirational move, where their captain was inserted into the

match in the latter half of the fourth set. He was sidelined up to that point because of personal reasons but his introduction to the game motivated his team. They took that momentum right into the fifth set.

Top scorer for the match was the British Virgin Islands Kymal Panchoo with 16 points. The leading scorer for St. Maarten was Marcin Kwiatkowski. He tallied 15 points.

The host team British Virgin Islands won the first set behind several key blocks and forcing the opponent to play out of system. The vocal support of the home crowd also provided added incentive to come out firing.

St. Maarten were able to silence the crowd with added hustle and consistent serving and attacks and by the time both teams began trading points in the latter stages of the set, the visitors had established a comfortable lead.

In the third set, St. Maarten rode the momentum from the previous set. They led eight (8) to zero (0) at the first technical timeout. Playing from behind proved too much for the host and they conceded the set.





















The host came alive in the fourth set. They reverted to their blocking strategy and it rattled the St. Maarten players. Their captain Panchoo got a whiff of the "Midas touch"; he carried his team. It was a stunning turnaround for the home side.

The fifth set was a full on battle, as both teams fought to gain the advantage. At the point of switching, St. Maarten held a slim lead and they were able to diffuse a last charge to steal the set.

St. Martin's coach Nicholas Henrietta was beaming with pride. He emphasized how proud he was of his team and noted that they will relish the victory as it provides additional confidence heading into the semifinal.

The British Virgin Islands coach Kwele Williams said he was impressed with the level of play that his team showcased in the loss and noted that it was indicative of a passion to continue their volleyball growth.

The four semifinalists are St. Kitts and Nevis, Dominica, St. Vincent and the Grenadines and St. Maarten. Both semifinals will be played tomorrow morning (October 15).

Follow the link below for live streaming: https://www.youtube.com/@ecva.volleyball























Match #20

St. Lucia claims consolation win over Antigua and Barbuda

Town, Tortola. October 14, 2023. - St. Lucia cruised past Antigua and Barbuda in consolation pool B matchup, in match 20 of the Eastern Caribbean Volleyball Association (ECVA) U23 Male Championship. Both teams did not advance out of pool play; St. Lucia won two matches and lost two, while Antigua and Barbuda was winless.



Photo: Outside hitter Fabio Lamontagne of St. Lucia puts away a spike

Top scorer of the match was St. Lucia's outside hitter Fabio Lamontagne. He dominated with his spikes and accumulated 13 points. Antigua's Khaliq Joseph was the only player on his team who troubled the other side. He had 3 points.

Both coaches, Terry of St. Lucia and Michael Hamilton of Antigua and Barbuda, spoke of using the tournament as a platform the continued development of youths in the respective volleyball programs.

In tomorrow's first semifinal, Dominica come up against St. Vincent and the Grenadines at 9.a.m, and St. Kitts and Nevis engage St. Maarten at 11 a.m. The final takes place later in the evening at 8 p.m. The bronze medal match will be at 6 p.m.

Follow the remaining games via the live stream: https://www.youtube.com/@ecva.volleyball















